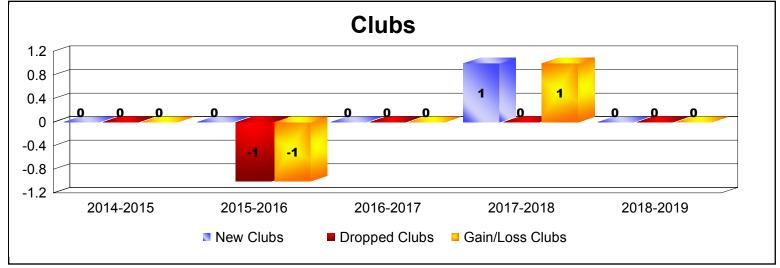
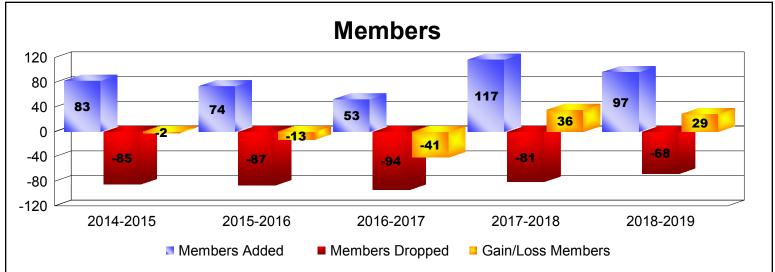
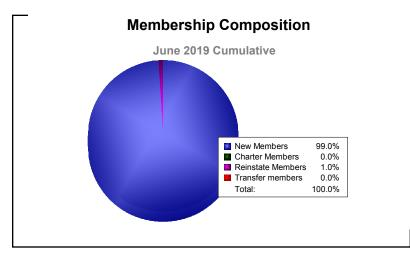
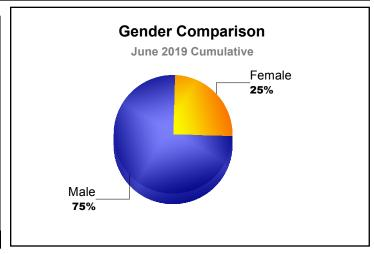
District 1 CN As of June 2019 Cumulative

Year	New Clubs	Dropped Clubs	Gain/ Loss Clubs	New Members	Charter Members	Reinstate Members	Transfer Members	Total Member Added	Total Members Dropped	Gain/ Loss Members
2014-2015	0	0	0	77	0	3	3	83	-85	-2
2015-2016	0	-1	-1	67	1	2	4	74	-87	-13
2016-2017	0	0	0	46	0	1	6	53	-94	-41
2017-2018	1	0	1	74	37	4	2	117	-81	36
2018-2019	0	0	0	96	0	1	0	97	-68	29
Average	0	0	0	72	8	2	3	85	-83	2









MBR0065 Page 1 of 1 10/3/2019 3:11:00PM